

#### Future Trends in Cyclotrons

CERN Accelerator School - Accelerators for Medical Applications Vösendorf, Austria, 30 May 2015

TA Antaya Antaya Science and Technology Hampton, NH, USA tantaya@tantaya.com

Funding Support from NIH National Cancer Institute research contract #HHSN261201300064c.



Today you've already hear about science, technology and application of cyclotrons to medicine, from some of the world's leading experts: M.Schippers, W.Kleeven and S. Brandenburg

I aim to repeat little of what they have already presented...

Instead, I'd like to give you a glimpse of what is possible, and what is revolutionary, in the cyclotron domain, mid-2015.



Cyclotrons in general:

- Can Accelerate all ions: H<sup>+</sup>,H<sup>-</sup>,H<sub>2</sub><sup>+</sup> and highly charged heavy ions
- Intensities: highly charged heavy ions to ~ 1 mA and H<sup>+</sup>,H<sup>-</sup> to ~few mA
- Advanced cyclotrons are possible in all three Cyclotron Flavors: Lawrence, Synchronous, Isochronous



Key Characteristics of Cyclotron Flavors:

- Lawrence and Synchrocyclotrons are weak focusing and have longitudinal phase stability like synchrotrons and linacs
- Isochronous are strong focusing (AVF) and have no relation between period and momentum (sit at the synchronous transition energy –momentum and period are not related)
- Isochronous share many key beam physics properties with FFAGs (they are derived from the same set of equations)



#### How the Cyclotron Flavors scale with Energy and Field:

- Lawrence have a simple uncritical field scaling but energy is limited to 20 MeV or less by an accumulating ion phase error (with respect to acceleration gap crossing)
- Synchrocyclotrons share the same field scaling simplicity with Lawrence but have unlimited final energy – the frequency synchronously declines with increasing mass-energy
- Isochronous T ~ r<sup>2</sup> has no limit but you have to simultaneously solve the vertical focusing limit in the AVF field that scales as 1/B<sup>2</sup>



Cyclotron Flavors and Intensity:

- Lawrence no real limit but with internal ion sources a few hundred microamps have been demonstrated
- Synchrocyclotrons low intensity (enA): Low duty factor ~1000 acceleration cycles per second, with a full acceleration cycle of order few hundred microsecond and the same 'bucket' space charge limits as the other flavors
- Isochronous are the highest intensity CW ion accelerators milliamps protons at both low energy and high energy have been achieved



Me: These days, in Hampton, on the seacoast of New Hampshire (45 mi north of Boston), I represent:

- Antaya Science and Technology- my 'flat' boutique accelerator design firm / new technology incubator
- Antaya Foundation for Science and Technology supporting secondary school science and engineering education
- AMMDX a medical device manufacturing company
- Antaya Proton Therapy developing advanced low cost local PT centers

A major theme in all this for me is a mixture of advanced cyclotron beam dynamics and' what is next possible' superconductivity-*Compact High Field Superconducting Cyclotrons* 



#### Compact High Field Cyclotrons in general:

- Are necessarily about going to high magnetic guide field: p/q=rB
  - This scaling characteristic is shared with synchrotrons (also betatrons and microtrons)
  - Synchrotrons operate essentially on one fixed equilibrium orbit by ramping B
  - Cyclotrons contain a nested set of EOs from T=0 to T=T<sub>final</sub> in a fixed B field
- Can Accelerate all ions: H<sup>+</sup>,H<sup>-</sup>,H<sub>2</sub><sup>+</sup> and heavy ions
- Are possible in all three Cyclotron Flavors: Lawrence, Synchronous, Isochronous

Why high field? We found already with the K500 that a 2x increase in average field results in a facility cost (cyclotron, vault, services) decrease of 3X




Compact High Field Superconducting Cyclotron Development Timeline:

- 1982 K500 at MSU was the first compact high field superconducting Cyclotron
  - It is Isochronous with B~3-5T and fully saturated AVF poles (very important)
  - With iron AVF poles high energy and focusing are not compatible
  - Heavy ion acceleration represents a 'sweet spot' where both work well enough
  - Demonstrated that when you double B the cost declines by \$/3
- 1980s-1990s Many Compact Heavy Ion Superconducting Cyclotrons for heavy Ions were built- only 1, AGOR, could also accelerate protons directly.

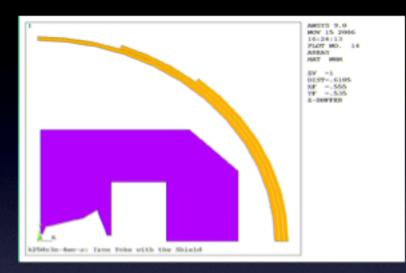
# Compact High Field Superconducting Cyclotron Development Timeline (cont'd):

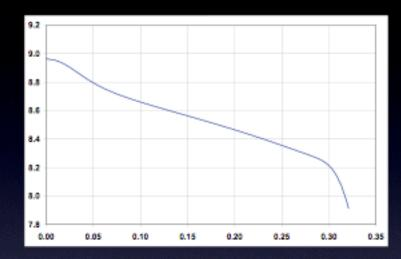
- 2003-2007 MIT High Field Synchrocyclotron commercialized by Mevion
  - It is the highest field particle accelerator  $B_0 \sim 9T$
  - T=250 MeV and I~40 enA
  - It was my first attempt to make a compact proton therapy machine using superconducting magnet technology
  - The field scaling solution came in 2004
  - The full quantitative beam dynamics solution with selfextraction was achieved in 2007
- For Single room PT, to date, Mevion has orders for about 10 installations

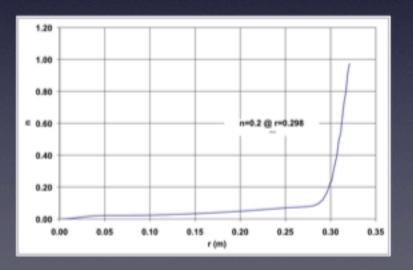


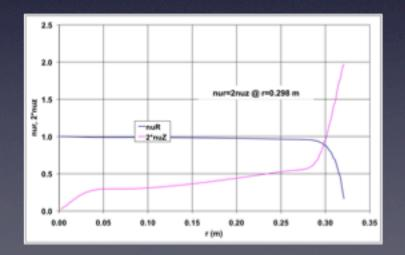
#### Beam Dynamics scaling to high fields (Antaya 2004)









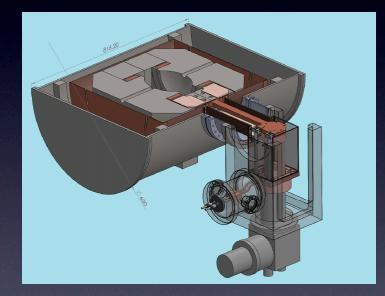


# Compact High Field Superconducting Cyclotron Development Timeline (cont'd):

#### • 2008-2011 MIT Nanotron Design Studies

- Lawrence B<sub>0</sub>~ 6T
- Portable, transportable weak focusing cyclotron for Active
  Interrogation
- Simple field, RF and T~10 MeV
- Above 6T the radial and axial cold mass thermal (and decentering load) supports begin to dominate the design envelope
- The Nanotron solved this by including the iron inside the cryostat with the Sc coils
- Also, it features dry conduction cooling






# Compact High Field Superconducting Cyclotron Development Timeline (cont'd):



#### • 2010-2012 MIT Megatron Design Studies

- B<sub>0</sub>~ 4.5T .. my first attempt at scaling Isochronous proton cyclotrons to high field
- High intensity (mA), Long Standoff Active Interrogation
- Featured Rare Earth Ferromagnetic Flutter Poles to generate the AVF Field
- Beam Dynamics solution at 250 MeV achieved in 2011





#### Future Trends in Cyclotrons #1

#### "AMIT Compact High Field H- Cyclotron for PET Isotopes"

Accelerator Unit, Division of Electrical Engineering, CIEMAT (Spain)

High Field Superconducting Cyclotron Development Timeline (cont'd):

- 2009-2012 MIT / CIEMAT Design Studies for a weak focusing compact isotope generator
  - CIEMAT approached me and others to propose new accelerator initiatives for them to develop
  - I proposed high field cyclotrons and this is in fact the accelerator class they chose for development
  - But MIT Nanotron IP limited what they could do with compact high field H<sup>+</sup> cyclotrons
- I had felt that H<sup>-</sup> at high field, missed by others, was possible, and this would give CIEMAT a unique 'space' of their own to develop
  - 1T is no real hard limit for probabilistic Lorentz Stripping
  - D. Obradors came to MIT and we found a H<sup>-</sup> solution ~4T at ~10 MeV in early 2010
- C. Oliver also came to MIT and began the quantitative Beam Dynamics effort






#### Highest Field H<sup>-</sup> Compact Superconducting Lawrence Cyclotron:

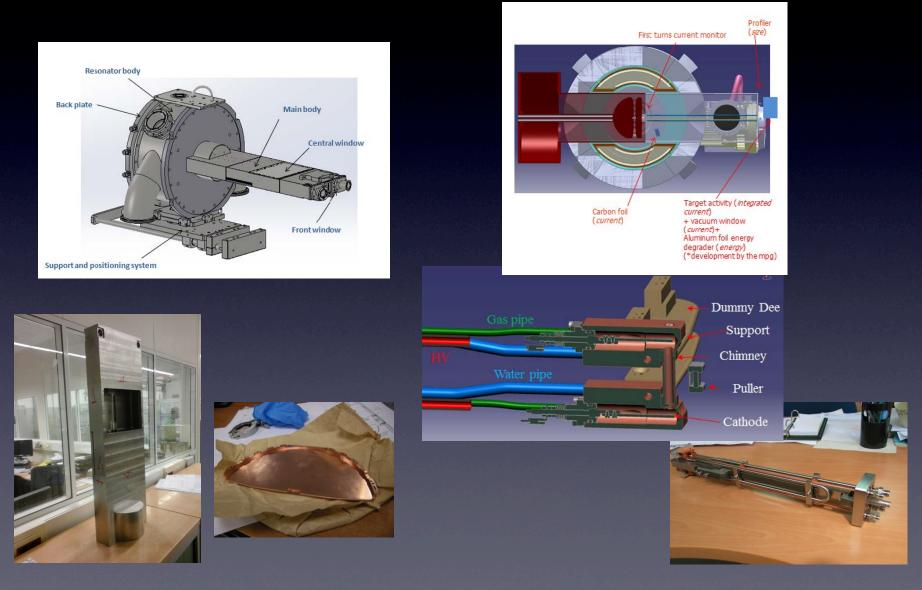


- CIEMAT AMAT in 2015 is now well underway...
  - Complete systems design for a stand alone isotope generation is a hospital has been completed
  - T>8.5 MeV and I~10 eµA
  - For C11 and F18 radioisotopes
- It is an impressive large & successful collaboration: 10 companies, 14 Research Labs
- It has a 'beautiful' quantitative weak focusing cyclotron beam dynamics design (C. Oliver and collaborators)





### Some CIEMAT AMAT Hardware:





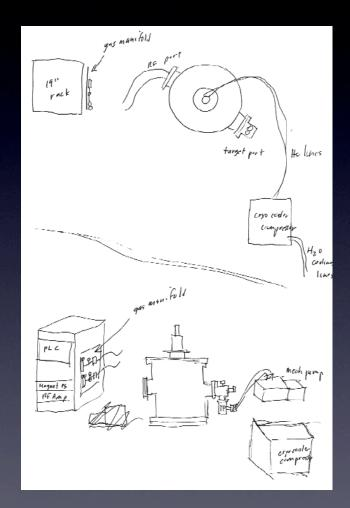
#### Future Trends in Cyclotrons #2

"ION-12<sup>SC</sup> Portable, Self-Shielding High Field N13 Ammonia PET Isotope Generator"

onetix Corporation (USA)

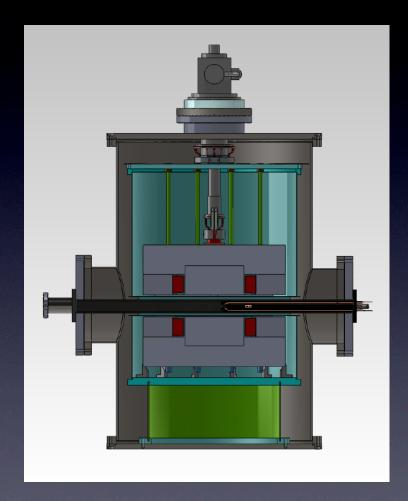
# High Field Superconducting Cyclotron Development Timeline (cont'd):

- 2012-2015 Ionetix Isotron for N13 Ammonia for Injection
  - Tc-99m is the most commonly used imaging isotope in the US with only a one week in hand stock at any given time
  - It is derived from Mo-99m decay
  - Mo-99m is made by fissioning <sup>235</sup>U in a high flux reactor
  - In May 2010 both HFR and NRU had emergency shutdowns and the US was essentially out of Tc-99m for SPECT cardiac perfusion imaging
  - I started getting calls at MIT..
- Many Folks/Labs/Orgs began looking at new reactor and accelerator Tc-99m supply concepts
- But there is a better imaging agent- lower dose, high resolution imaging: N13 Ammonia but... T<sub>1/2</sub> is only 10min
- I founded Ionetix to put N13 generators in a clinic next door to PET Cameras!



### Isotron Prototype Topology







### lsotron scale?






 About the same pole size as the 1932 Cyclotron but 160 times higher final proton energy






### Isotron Dee / Resonator



# Isotron Prototype First Beam





### lonetix production model ION-12<sup>SC</sup>



12 MeV 1800 kg cyclotron + target + chemistry self-shielding unit dose



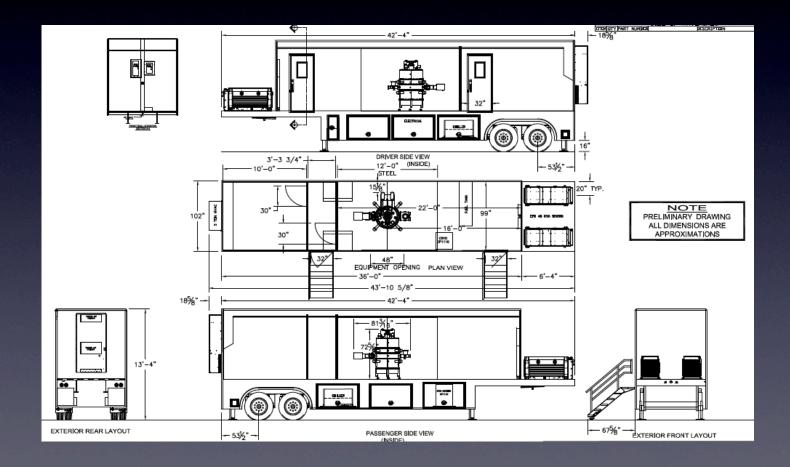


Ionetix N13 Ammonia Generator Status – 3 installs so far planned in 2015:

- First ION-12<sup>SC</sup> is going to the University of Michigan Medical School Cardiology Department
- Second system is to be installed on the fourth floor offices of a 15 doctor cardiology practice in Sarasota Florida ... this is what I was trying to do
- The third to Wisconsin where it will be installed in a track and moved around to medium size hospitals



#### Ionetix ION-12<sup>SC</sup> is fully portable and transportable:





#### Future Trends in Cyclotrons #3

#### "Variable Energy Air Core Synchrocyclotron for Proton Therapy"

Massachusetts Institute of Technology (USA)

## High Field Compact Superconducting Cyclotron Development Timeline (cont'd):

- 2011-2014 MIT Iron Free Variable Energy High Field Synchrocyclotron (4 tonnes!)
  - Origins were also in the Megatron campaign at MIT
  - A. Radovinsky found a clean solution for a self-shielded iron free design with a straight-forward optimization in 2011
  - Later variable energy was added the field is linear with current and B<sub>0</sub> sets T<sub>final</sub> exactly
- It has been licensed by MIT to ProNova for PT but in principle can be built at any energy
- Has the low duty factor and intensity characteristic of synchrocyclotrons









#### Future Trends in Cyclotrons #4

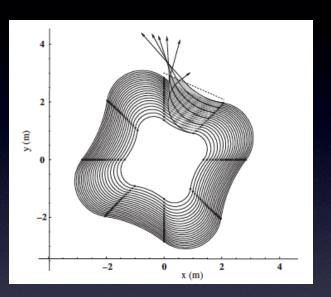
"High Intensity Variable Energy H<sub>2</sub><sup>+</sup> Cyclotron-FFAG for Proton Therapy and Isotope production"

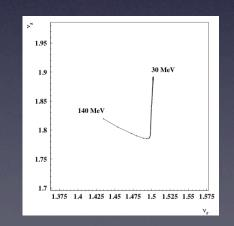
Paul Scherrer Institute (Switzerland)

### Very Novel Alternating Gradient H<sub>2</sub><sup>+</sup> Cyclotron:



- 2015 Cyclotrons with Fast Variable and/or Multiple Energy Extraction
  - C.Baumgarten, PSI
  - See PhyRevSTAB\_16\_2013\_100101
  - H<sub>2</sub><sup>+</sup> stripping extraction in the reverse bends
- FFAG magnet configuration- edge crossing solution was the key development
- Applicable low to high energy- isotopes, PT, & ADS
- Note q/m=0.5 and reverse field alternating sectors always makes it bigger than AVF isochronous cyclotrons for a given B<sub>0</sub> but this is a very interesting concept!







#### Future Trends in Cyclotrons #5

"IBA C400 for Carbon Therapy"

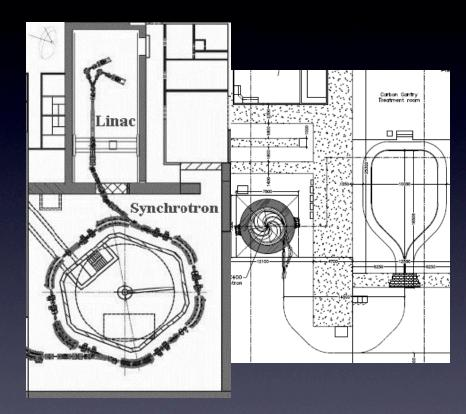
Ion Beam Applications (Belgium)

# High Field Compact Superconducting Cyclotron Development Timeline (cont'd):



#### • 2011-2015 IBA C400 Carbon Cyclotron

- K=1600, 7m diametr, tonnes
- Carbon @ 400 MeV/n
- H<sub>2</sub><sup>+</sup> stripping extraction to get protons at MeV
- Green sheet design campaign- much new ground has been broken:
  - Beam Dynamics
  - Extraction
  - Ion sources & high intensity
  - Magnet Design and analysis
  - RF
- It is ready to go...





#### Future Trends in Cyclotrons #6

"TAAC Compact High Field Isochronous Cyclotron for Ultra-Fast Pencil Beam Scanning Proton Therapy"

Antaya Science and Technology (USA)

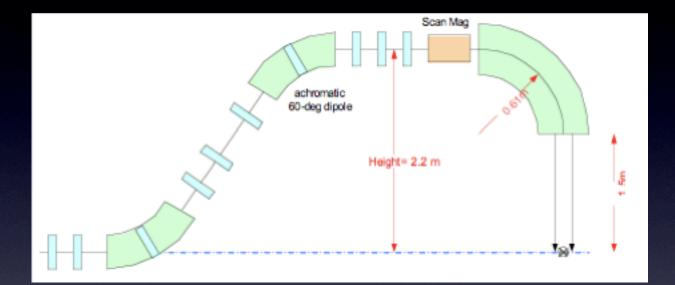


#### AS&T Technically Advanced Affordable Cyclotron

- Origins of this Cyclotron:
  - General problem of the cost of PT
  - The challenging problem of Organ Motion that obscures PT precision
- January 2103 NIH Experts Meeting in Bethesda
  - Many researchers were at this meeting were looking for ways to track organ motion (MR, CT, in patient PET, proton radiography)
  - As a development path this 'felt' hard to me
  - Still, with so many good people looking at tracking organ motion, it seemed this development path was properly 'covered'
- What should I look at?
  - Everyone knows how to hold their breath for a few seconds- So I put up a nice challenge for my team at AS&T
  - Could we develop a system (cyclotron and fast gantry) that could treat a 10x10x10 cm<sup>3</sup> tumor in the rest portion of a single breath hold?

The Compact Superconducting Gantry was already well under way...





- Procure Double Bend Achromat Gantry (Cameron, Anferov and Antaya)
  - Each bend is independently an achromat
  - Field level 2-4 T
  - Cryogen Free
- ProCure licensed to ProNova in 2013

Compact High Field Superconducting CW Isochronous Cyclotron for Ultrafast Pencil beam Scanning

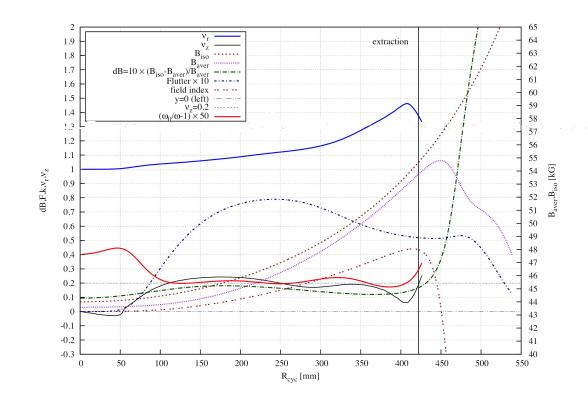


A 2X increase in B field over existing proton cyclotrons to get \$/3 cost reduction while making Ultra-fast Pencil beam scanning possible?

- Solve the problem of scaling the Isochronous AVF Flutter field to High Energy for very compact proton cyclotrons while preserving isochronism, minimizing the integral phase error for acceptable betatron tunes
- Sort out how to do high extracted beam intensities and gfast time bases intensity modulation in high field conduction cooled compact superconducting cyclotrons

#### TAAC Tune Diagram...

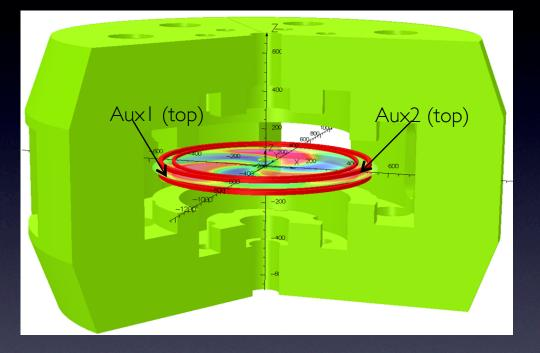


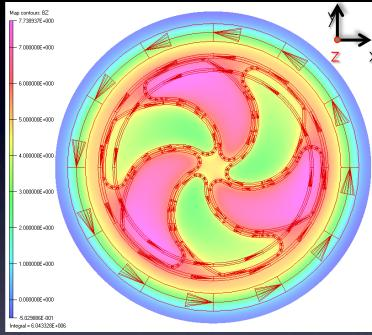


Isochronous, 3 Sector, 230 MeV, 0.42 m extraction radius

#### TAAC Field design:



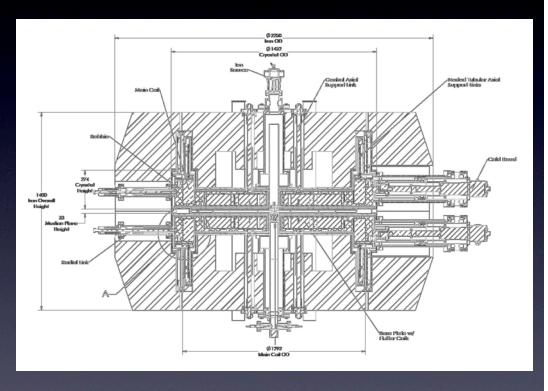


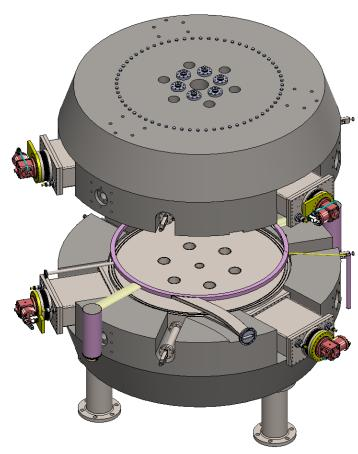


#### Simple return yoke, superconducting coils, modest spiral, average field 4-7T

#### TAAC engineering design:







2.2m diameter, 1.6m tall, 30 tonnes, dry cryo-cooled, warm median plane- key technology proof-of-concept demonstrations (magnet, RF, high intensity injector) are now in progress




#### Future Trends in Cyclotrons #7

#### *"Honorable Mention:* High Intensity H<sub>2</sub><sup>+</sup> Separated Sector Driver Cyclotron"

INFN LNS (Italy

### Muon Production using a High Power Separated Sector Superconducting Cyclotron:

- 2012-2015 INFN LNS Catania and collaborators
  - K=3200, 14m diameter, 830 tonnes
  - q/m=0.5 @ 800 MeV/u
  - H<sub>2</sub><sup>+</sup> stripping extraction to get protons at 800 MeV
- Mostly a demonstrated technology- much in common with PSI and RIKEN ring cycs
- Also applicable to Accelerator Driven Systems sub-critical nuclear reactors







### Thank you. Onward. TAA