#### **Curiosities and Operation of LEP/LHC**



H.Schmickler, seminar CAS-Intro 2021

Slides assembled from old archives of M.Lamont, J.Wenninger and myself

# A Sort of Outline

- LEP controls group bashing
- Dynamic control of beam parameters (with beam in the accelerator
- 27 km of circumference... a perfect seismometer
- One of these (bad) days:
  - beams lost during beta squeeze
  - Beam does not circulate at all

most slides taken from J.Wenninger and M.Lamont




#### Controls technology

- ...did barely exist in the « good old days ». Machines were small in size and all equipment control was routed via cables into a central control room.
- Switches, potentiometers and indicators (lampes, meters) were physically installed in the control room.
- Beam Diagnstics was done with instruments locally in the control room.



CAS 2005 Hermann Schmickler (CERN - AB)

**Accelerator Controls** 





# The intermediate period...

- Onset of computer control...
- No widely accepted industry standards existed for front-end computers and for console computers; low educational level of technical staff on computer technology
- Complete lack of standards for real time operating systems and systems intercommunication.
- Networking only in its beginning
- Performance limits of computers were significant.
   Still many systems (beam instrumentation and RF) with direct high frequency cables to control room.
- In terms of controls of beam parameters: a total mess

The LEP control system was in the beginning similar to a total mess, some of the mess has last until the very end.

#### Some amusement from beam signals in the control room

1) No fast updating information available on computer displays;
 →generate signals locally in the equipment rack, put video camera in front of it and have a dedicated TV in the control room:



2) Synchrotron tune on a loudspeaker: approx 0.07 \* 27khz = 1890 Hz  $\rightarrow$  quite annoying (unless you try to play notes ...)

3) Two controls groups and two control rooms on the injector side and on LEP control: Lepton profile measurements were transmitted by FAX!!!!

# **The CERN Control Center**

Based on the experience of LEP the control system of the LHC was/is to be considered a modern functional control system.

### Examples of beam parameter controls

Ability to control beam in terms of appropriate parameters

- Trim synchrotron tune, calculate total voltage change, trim total voltage.
- Trim tune calculate changes in K<sub>qf</sub>, K<sub>qd</sub>, I<sub>qf</sub>, I<sub>qd</sub>, and send to hardware
   where in fact the current is delivered by 8 power converters
- Trim integrated B-field in wiggler, Calculate associated orbit correction, calculate associated optics change, calculate current changes in wigglers, wiggler compensation coils, orbit correctors and insertion quads.
- Plus user-definable KNOBS, e.g. orbit bumps, beta\*squeeze etc etc

For either functions in the ramp or at steady state –

provide trim history, rollback, consistency etc... and the ability to carrying on ramping

Note: The ability to set a current is not considered sufficient.

### Combined controls/operation project



#### **Trim History**

QUIT			SLOPPY SOFT II LEP ActualSettings Trim		
What I have is Yours			Archive. Version 0.000001		
Fill Number	Archive Key		, '		
	Archive Key	** Archive of Nor	n–Incorporated Trim History		
8780.00	12364				
Archive Selection		Trim TimeStamps	Trim To System ORBIT-V		
Archive Selection		Thin Thirestamps	At Time 16-OCT-2000 14:09:42		
VectorNumber & ArchiveTime	Trimmed Systems	4 16-OCT-2000 13:33:31	Made at HwMagnitude Level		
0 : at 16-OCT-2000 13:04:56 0 : at 16-OCT-2000 13:11:22	ANHARM BETATRIMy5	16-OCT-2000 13:35:48			
300 : at $16-OCT-2000$ 13:11:22 300 : at $16-OCT-2000$ 13:15:05	BFS	16-OCT-2000 13:54:25 16-OCT-2000 13:54:41	MICADO 4 HW, 100%, step 1		
340 : at 16-OCT-2000 13:20:33	CHROMATICITY	16-OCT-2000 13:56:21	0 KCVC0.L4: -3.6E-07		
568 : at 16-OCT-2000 13:25:25 0 : at 16-OCT-2000 16:25:07	COLLIDE_BT Collimators	10-001-2000 10.07.00	1 KCVC0.R4: 3.6E-07 2 KCVC0.L6: -3E-08		
. at 10-001-2000 10.20.07	MACHCOMP	10-001-2000 10.07.24	3 KCVC0.R6: 3E-08		
	MOMENTUM	16-OCT-2000 14:02:29			
	MOMENTUM-DEV ORBIT-H	16-OCT-2000 14:02:47 16-OCT-2000 14:03:06			
	ORBIT-QS0V	16-OCT-2000 14:03:08			
	ORBIT-V	16-OCT-2000 14:03:35			
	TUNE VERNIER	16-OCT-2000 14:03:36 16-OCT-2000 14:03:42			
		16-OCT-2000 14:05:33			
Eutomal Eila Handling		16-OCT-2000 14:05:54 16-OCT-2000 14:06:16	All changes re	All changes recorded	
External File Handling		16-OCT-2000 14:08:16			
Complete Output File Path	Standard FileName	16-OCT-2000 14:09:42	on database.		
		16-OCT-2000 14:10:53 16-OCT-2000 14:11:47			
		16-OCT-2000 14:12:41			
Selected Archive Selected System Selected Trim		16-OCT-2000 14:14:43 16-OCT-2000 14:15:54	I Rollback of an	Rollback of any or all systems possible	
Printout Options		16-OCT-2000 14:15:34			
		16-OCT-2000 14:18:51	systems possi		
Selected Archive Selected Sys	stem Selected Trim	16-OCT-2000 14:20:39 16-OCT-2000 14:22:43			
6-Oct-21		Lessons from LEP		10	

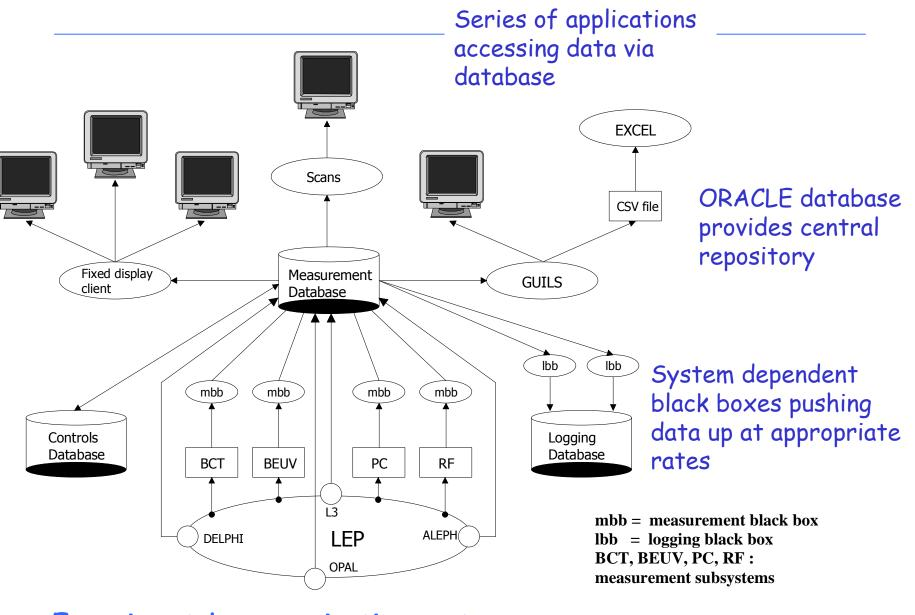
#### Databases

#### **KEY FEATURE - THE USE OF DATABASES**

Extremely useful, providing as they do...

Consistency, back-up, support of relational model, access mechanism, a lot of neat stuff, data management, etc..., CENTRAL RESPOSITORY

- Measurement database
  - beam, equipment, experiments, max rate 0.25 Hz, year's worth of history,
- Controls database
  - All settings, machine parameters, configuration, optics etc
  - All trims are recorded
- Logging database
  - many years, sparser than measurements plus environment etc etc
- RF logging database

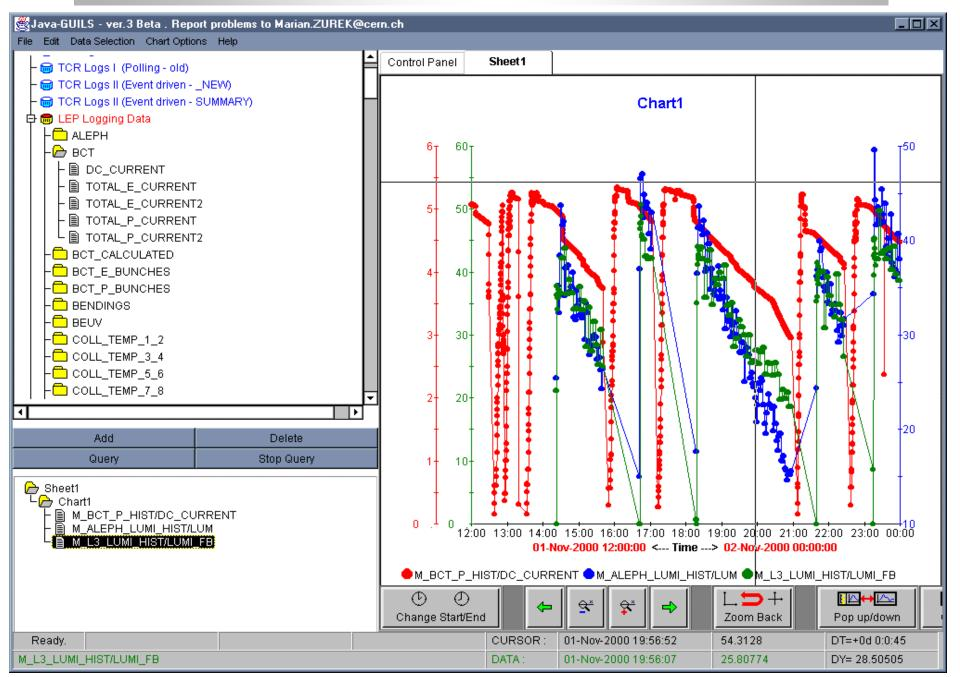


#### Experiments' communication system

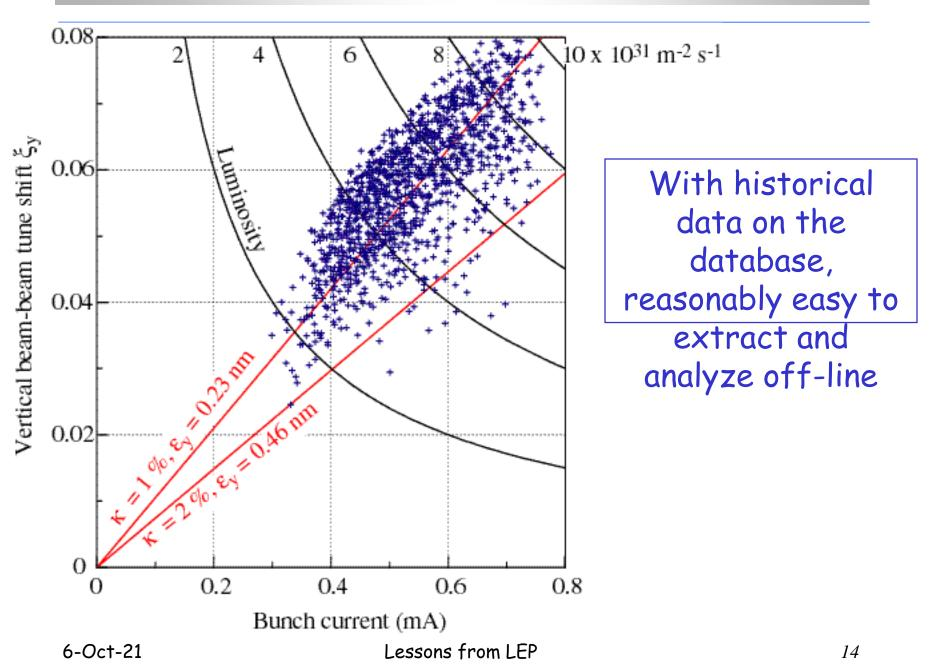
6-Oct-21

Lessons from LEP

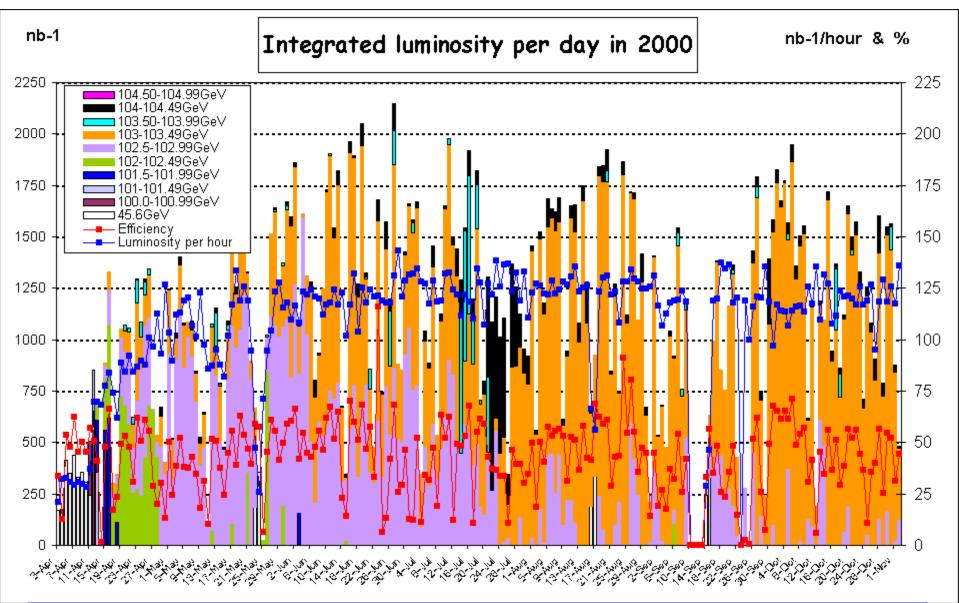
#### DATA EXTRACTION - JAVA GUILS



#### DATA EXTRACTION -> POST RUN ANALYSIS



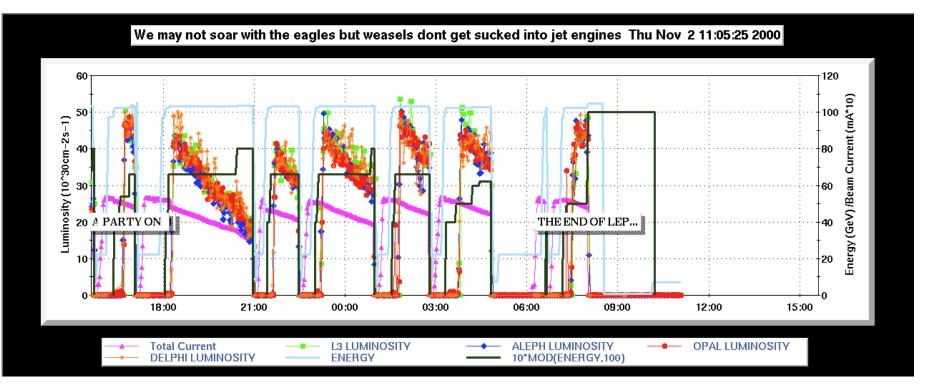
#### **Statistics**



#### Data hauled from database automatically at end of fill

# **Fixed Displays**

#### Generic data driven application + dynamic SQL



+ backgrounds, radiation, beam-beam tune shifts, bunch currents, angle and positions, beam sizes, luminosities from various sources...

Lessons from LEP

### Back to LEP in one slide

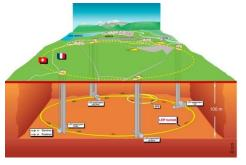
The Large Electron Positron collider (LEP) was build in the 1980's and operated between 1989 and 2000 at beam energies from ~43 GeV to 104 GeV.

Four large experiments (ALEPH, DELPHI, OPAL and L3) were installed in LEP, their experimental programs included the detailed study of Z and W bosons.

- The maximum centre-of-mass energy of ~208 GeV was not sufficient to discover the Higgs as e<sup>+</sup>e<sup>-</sup> → HZ which requires ~215 GeV.
- The Z boson mass and width measurements, relying on an accurate determination of the beam energy, were an important part of the experimental program.

Since energy losses by synchrotron radiation is a concern for circular e<sup>+</sup>e<sup>-</sup> colliders, the effective LEP bending radius was large,  $\rho = 3026$  m.

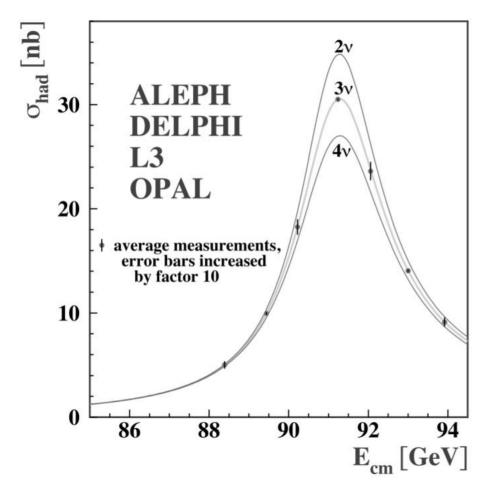
The dipole bending field of LEP was consequently very low,  $B \approx 50 - 120 \text{ mT}$ , rendering the machine more sensitive to stray fields.



# Z line shape measurements

One of the main physics objectives of LEP:

Determine (within the Standard model) the number of lepton families



### Beam energy

The average beam energy in a ring is given by the integrated magnetic field along the path of the beam(s).

Path / orbit closure

$$\oint_C d\theta = 2\pi = \frac{Ze}{P} \oint_C B(s) ds \qquad d\theta = \frac{ds}{\rho(s)} = \frac{Ze B(s) ds}{P}$$

And therefore

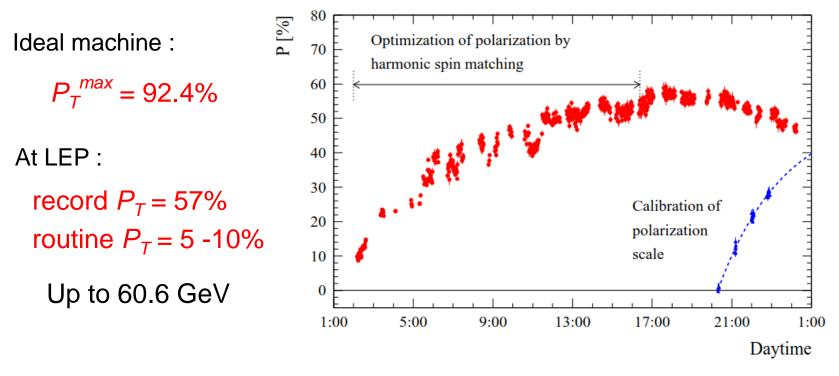
$$P = \frac{Ze}{2\pi} \oint_C B(s) ds = Z \times 47.7 [\text{MeV/(cTm)}] \oint_C B(s) ds$$

It is challenging to determine the energy by simple 'summing up' of all fields when accuracies of  $\Delta P/P \sim 10^{-5}$  are requested.

#### **Polarization at LEP**

As a side effect of synchrotron radiation emission, e<sup>+</sup>/e<sup>-</sup> beams polarize spontaneously (align their spins) in the transverse (vertical) direction, i.e. along the direction of the bending field.

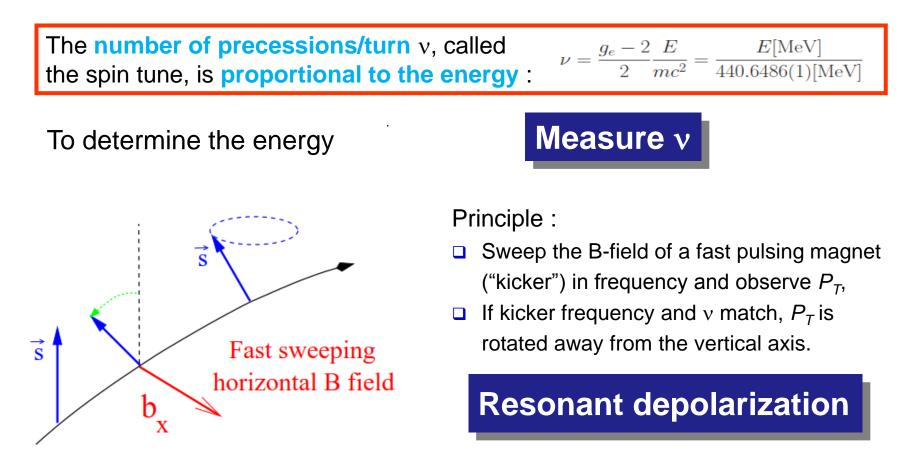
Polarization is however a slow and delicate process which requires a lot of care in machine setup and special conditions.



H.Schmickler, seminar CAS 2021

# **Resonant Depolarization**

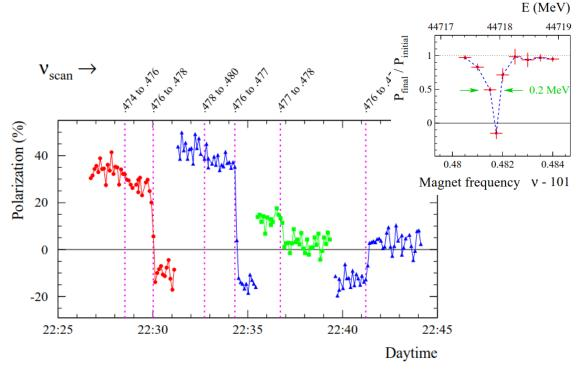
The interest of  $P_{\tau}$ : magnetic moments precess in B-fields



## **Resonant Depolarization II**

In practice :

- The kicker frequency is swept over a selected interval (~ 22 Hz).
- $P_T$  can be destroyed or flipped when the kicker is in resonance.



#### Intrinsic accuracy :



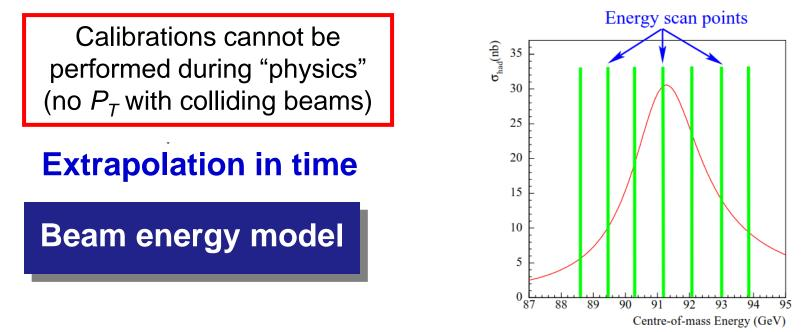
This technique is over an order of magnitude more accurate than any other method !

But it required a large amount of DEDICATED beam time as polarization was not compatible with physics data taking !

# Z Resonance Scans

Good regions for  $P_T$  are ~ 50 MeV wide and spaced by 441 MeV.

Convenient for Z mass and width measurements !



#### But 1991 :

the first calibrations revealed unexplained fluctuations of the beam energy. A SLAC ground motion expert suggested... tides !

#### **Earth Tides**

#### Tide bulge of a celestial body

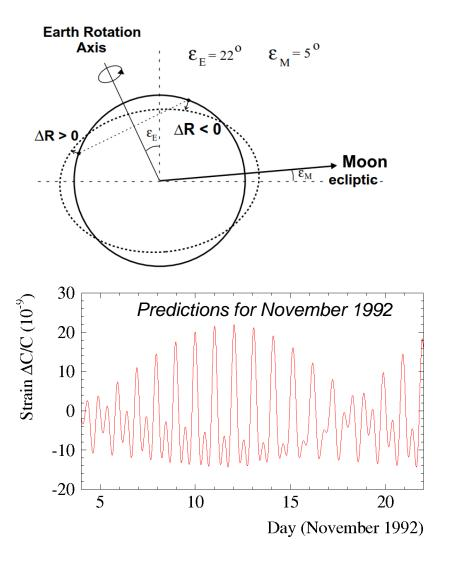
of mass *M* at a distance *d* :

$$\Delta R \sim \frac{M}{2d^3}(3cos^2\theta - 1)$$

 $\theta$  = angle(vertical, the celestial body)

Earth tides :

The Moon contributes 2/3, the Sun 1/3.
Not resonance-driven (unlike Sea tides !).
Accurate predictions possible (~%).

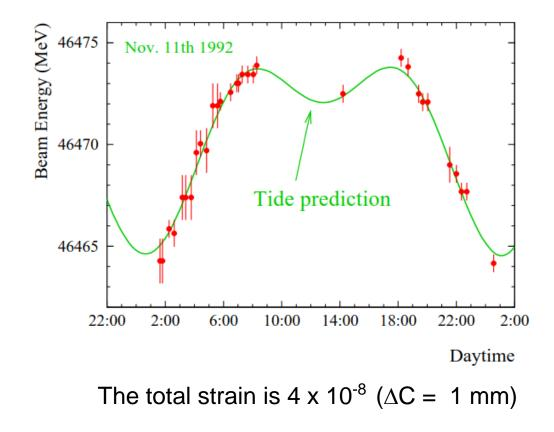




### Moonrise over LEP



**November 1992** : A historic tide experiment during new moon



#### Success in the Press !



Physicists are always curious:

What is the mechanism by what the tides vary the beam energy?

Good guess: By lengthening of the closed orbit.

Need about 2mm/27km to explain effect.

But how to measure this?

Idea (Albert Hoffmann): Detect the orbit by which the beam passes on average through the centre of all sextupoles (which are mounted on the same girder as the quadrupoles).

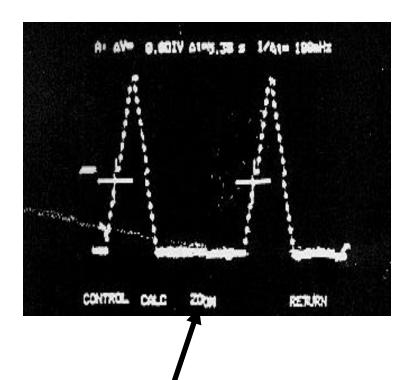
In practice: PLL-tune tracking during the modulation of the RF frequency ...and this procedure for different chromaticity values.

...because if you pass through the centre of the sextupoles they should not have an effect on the beam.

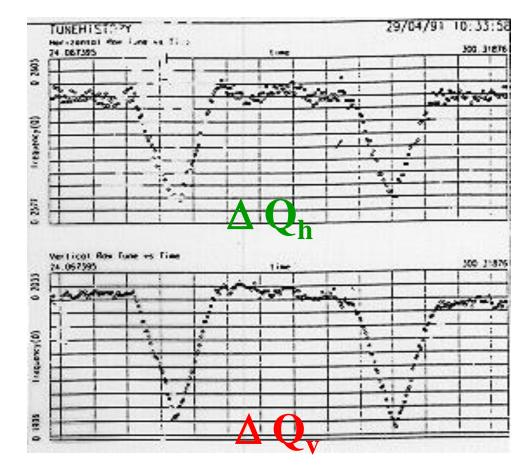


#### Q' Measurement via RF-frequency modulation (momentum modulation)





Applied Frequency Shift  $\Delta F (RF)$ 

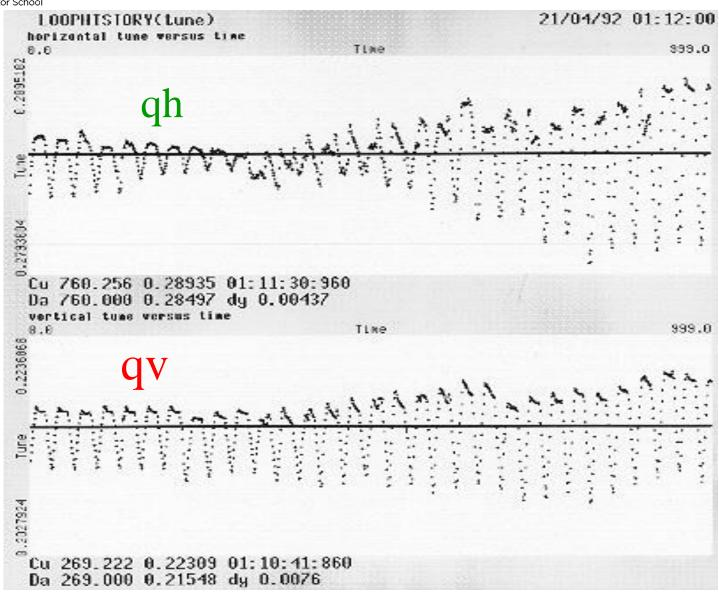


Amplitude & sign of chromaticity calculated from continuous tune plot



Measurement example during changes on very strong quadrupoles in the insertion: LEP  $\beta$ -squeeze





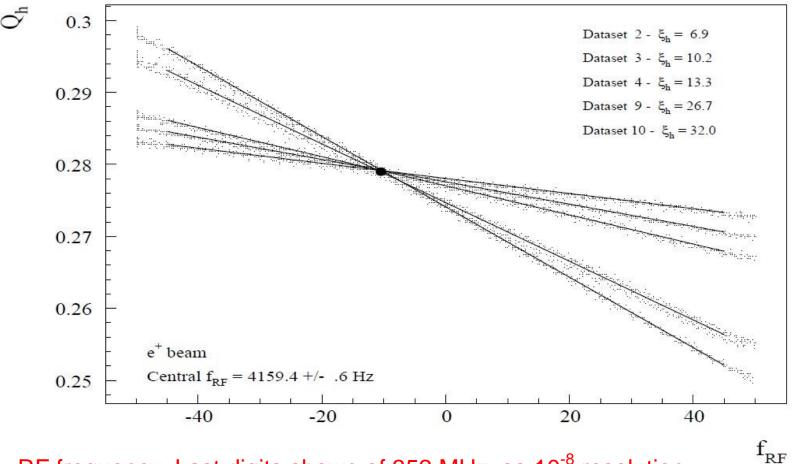
CAS 2019 H.Schmickler





The same measurement as before for different chromaticity settings

The CERN Accelerator Schoo



RF frequency: Last digits shown of 352 MHz: so 10<sup>-8</sup> resolution



#### Moon deformations in the LHC?



Of course...it is the same tunnel.

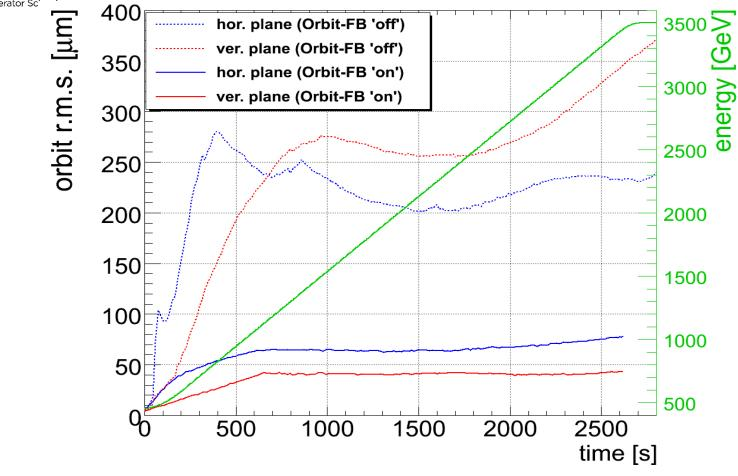
Do we care: Not at all for physics...,

but to some extend for orbit stability (in particular at critical collimators close to the beam

#### Orbit Feedback in the LHC

CERI



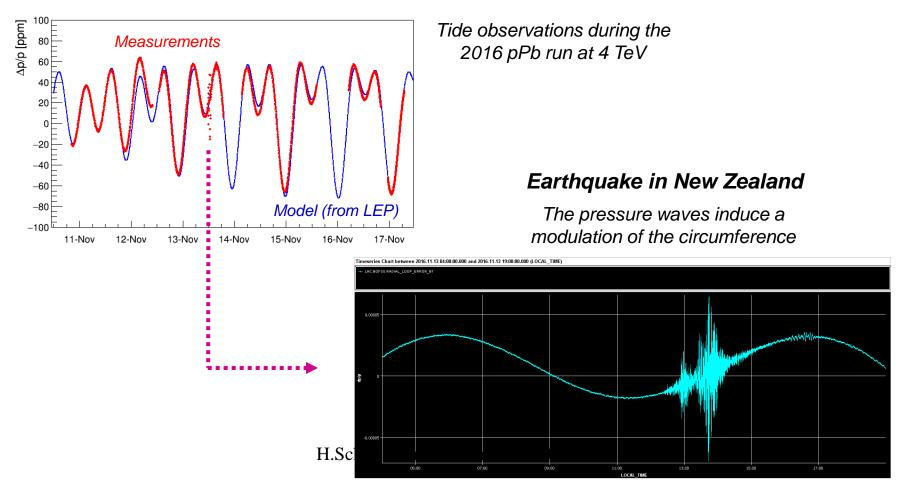


- Bandwidth of 0.1 Hz with BPM data supplied at 25Hz
- Regularised SVD approach to calculate applied correction
- Can maintain orbit stability to better than  $\sim$ 70 $\mu$ m globally &  $\sim$ 20 $\mu$ m in the arcs

### Tides and Earthquakes at LHC

Tides are also observed very clearly on the LHC circumference since it is the same ring !.

During a 6 day special LHC run in 2016 the feedback on the circumference was switched off to observe tides using the beam position monitors.



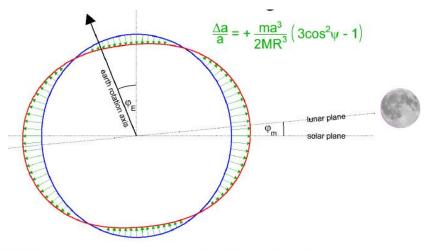



#### Orbit Feedback in the LHC

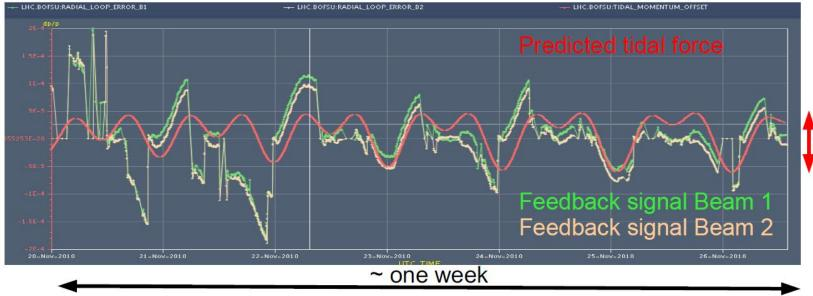


∆x≈200 µm

• Earth Tides dominating Orbit Stability during Physics

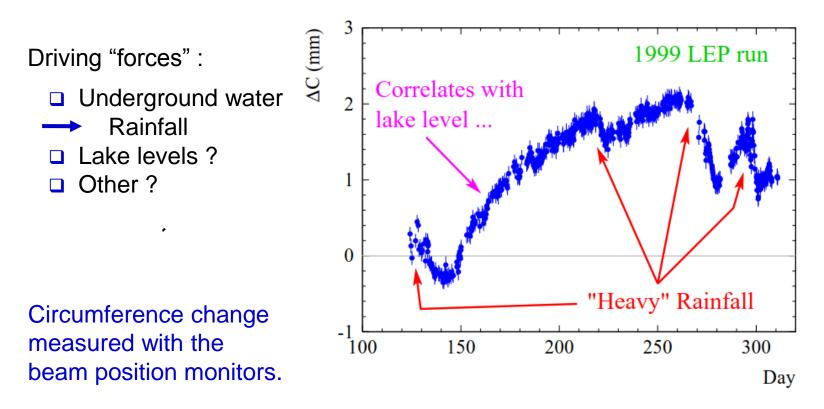






# **Underground Water**

<u>1993</u> : Unexpected energy "drifts" over a few weeks were traced to cyclic circumference changes of ~ 2 mm/year.




# First Energy Model

<u>1993 run</u> : following an extensive energy calibration campaign over many fills, a first model of the beam energy evolution emerged.

The model included:

- □ Tides,
- □ Seasonal circumference changes,
- □ Tunnel temperature induced energy changes (∆E/E ~ 10<sup>-4</sup> / K),
- Stray fields from the bus-bars (∆E/E ~ 3×10<sup>-5</sup>),
- □ Reference magnet field,
- RF system corrections: from beam to centre-of-mass energy.

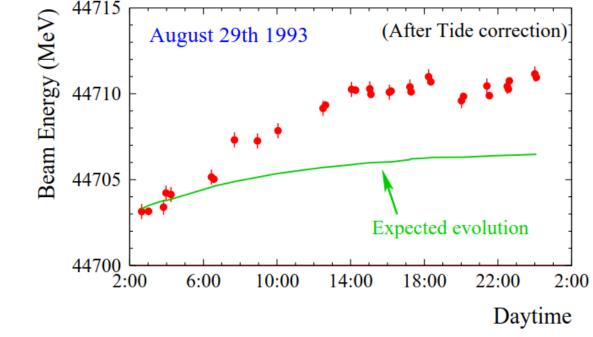


## A Crack in the Energy Model

Spring of 1994 : the beam energy model seemed to explain all observed sources of energy fluctuations...

 EXCEPT :
 August 2

 An unexplained energy increase of 5 MeV was observed in ONE experiment.
 44710



It will remain unexplained for two years...

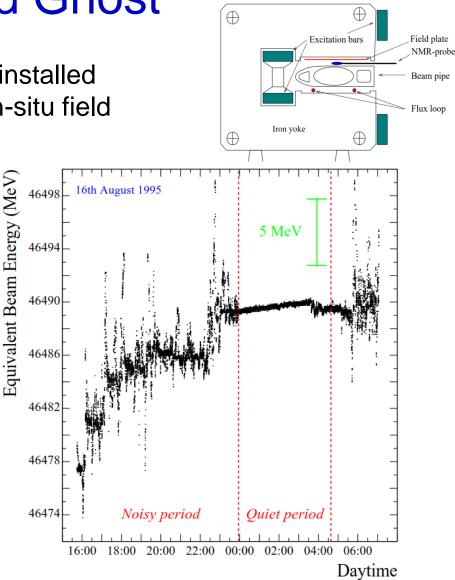
## The Field Ghost

<u>Summer 1995</u> : NMR probes were installed in some dipoles providing the first in-situ field measurements during operation

The data showed (unexpected) :

- Short term fluctuations,
- Long term increase (hysteresis), Energy increase of ~ 5 MeV over a LEP fill.
- Quiet periods in the night !







The explanation was provided by an electrician from the Swiss electricity company EOS: he knew that effect well !

Vagabond currents from trains and subways

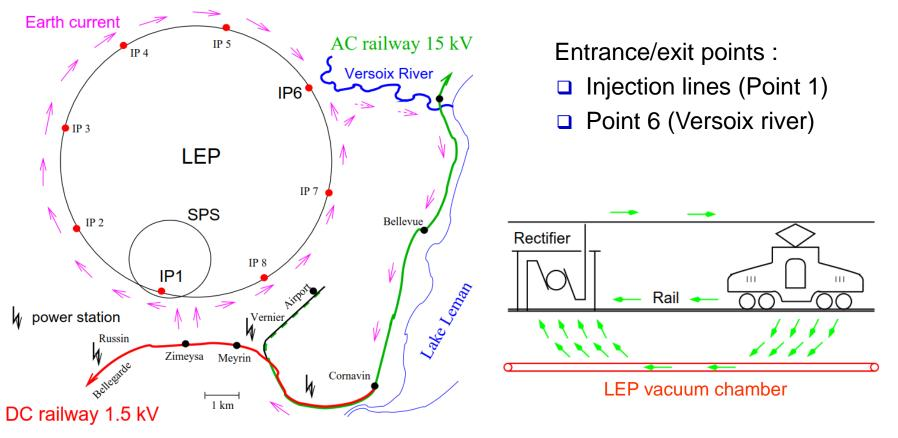
Source of electrical noise and corrosion (first discussed in <u>1898</u>)



## Vagabonding Currents

LEP was affected by the French DC railway line Geneva-Bellegarde (it was just recently upgraded to AC operation !)

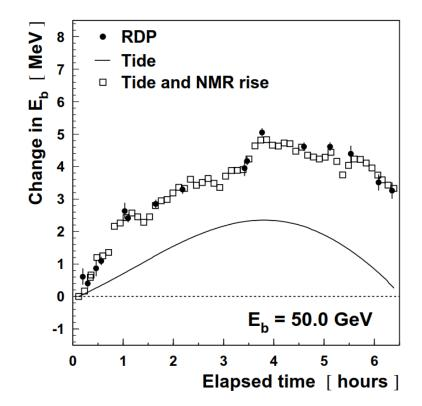
A DC current of 1 A was flowing on the LEP vacuum chamber.



## Final Energy Model

<u>1996-2000</u>: The LEP energy description was completed with a model of the train effects and NMR measurements.

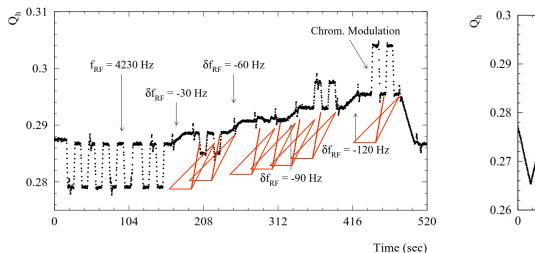
In the second half on the 1990's we were finally able to interpolate the LEP beam energy with sub-MeV precision !

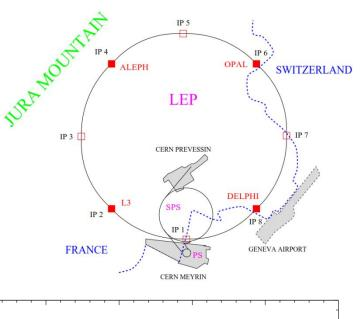


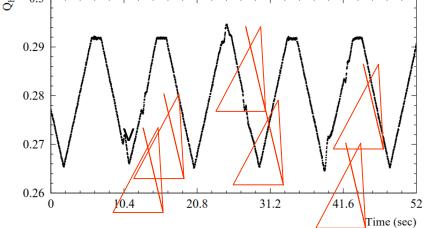
#### SPS – LEP coupling: the worlds biggest transformer

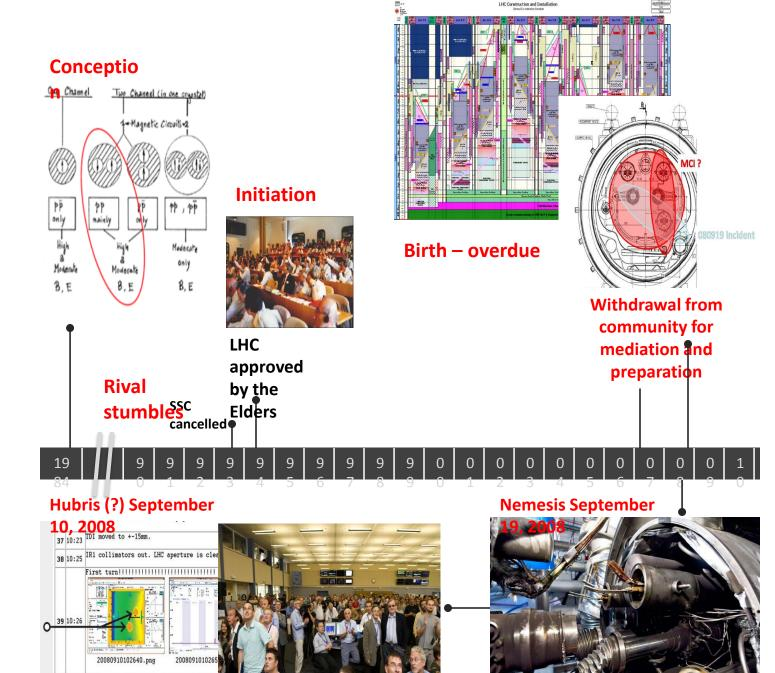
The SPS magnetic cycle ( $B_{max} \sim 2 T$ ) affected LEP by generating periodic perturbations of the machine tunes during the ramp-down phase from its flat top (at the time once per 14.4 s).

At 45 GeV the induced  $\delta Q \sim 0.002 - far$  from negligible !



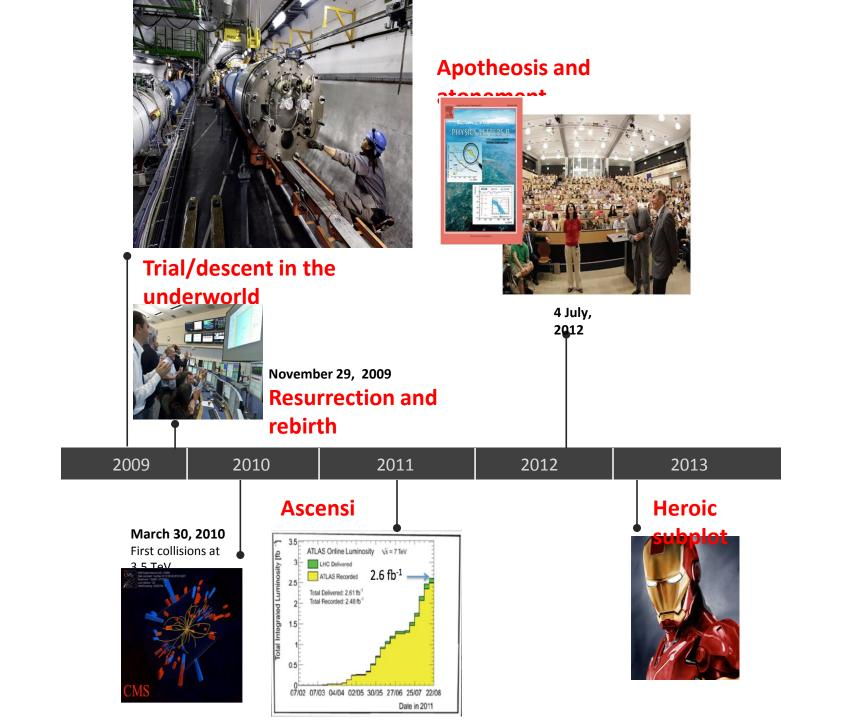







LHC

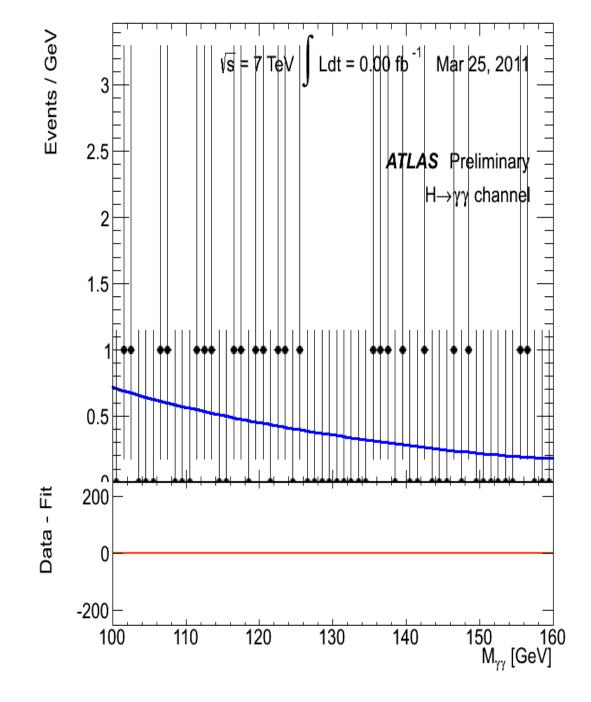
2 turns....



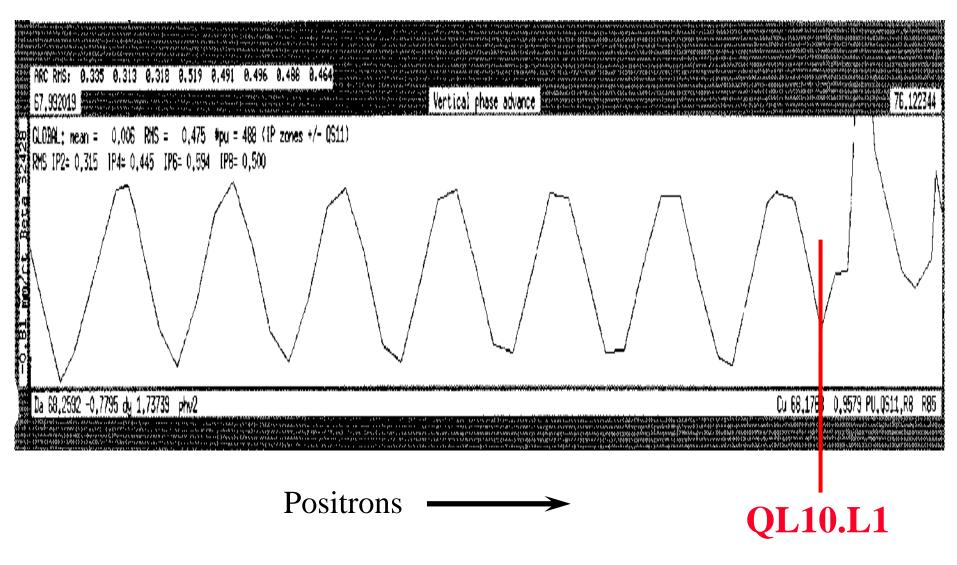
# **And let us not forget Fortuna**

- Late
- Over budget
- Blew it up after 9 days
- Costly, lengthy repair
- Rival coming up fast on the outside (Higgs search at FNAL)
- Had to run at half energy
- And yet...



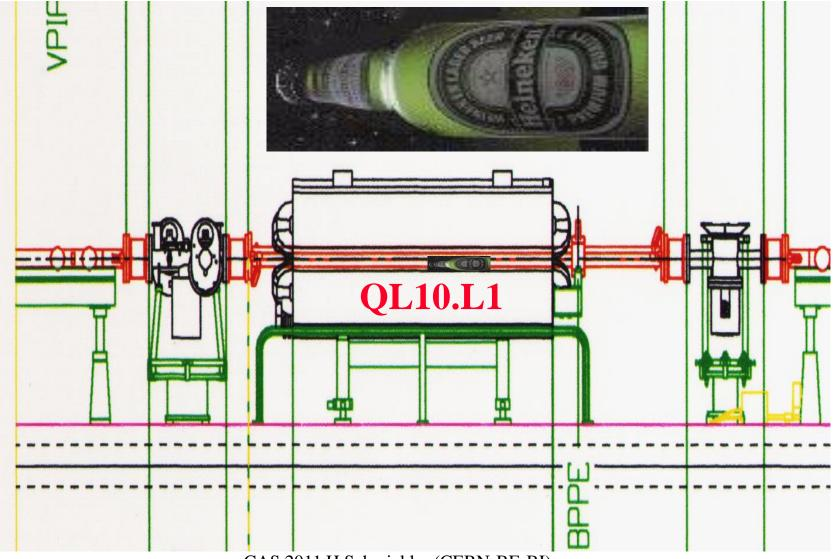


The most important at the end: beam diagnostics



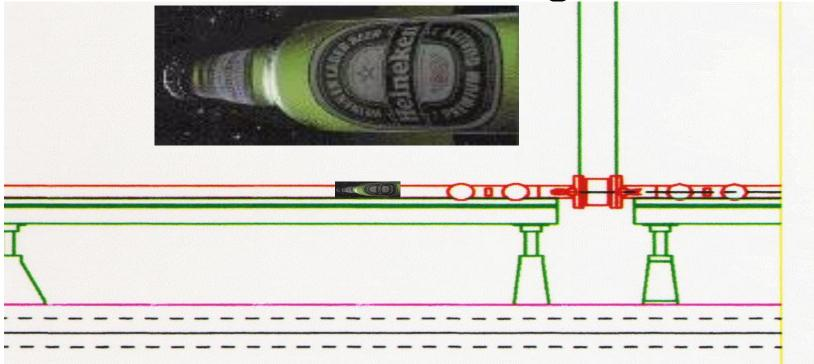
CAS 2011 H.Schmickler (CERN-BE-BI)

## Zoom on QL1



CAS 2011 H.Schmickler (CERN-BE-BI)

## & 10 metres to the right ...



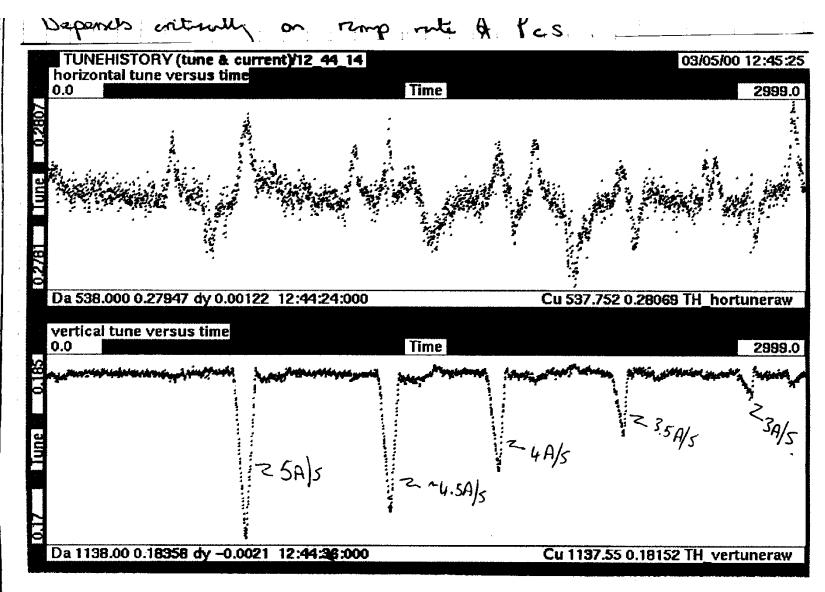
Unsociable sabotage: both bottles were empty!!

CAS 2011 H.Schmickler (CERN-BE-BI)

### LEP Beams Lost During Beta Squeeze

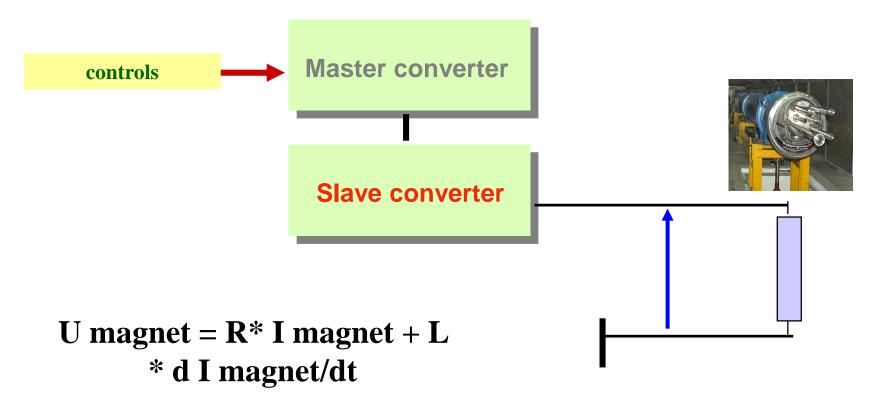
From LEP Straight through to gravel. logbook At ~97-98 GW e lage vertical oscillator OPAL trigger. Maybe a bit too ambitions Tunelistory 01-12-40 fill 7065 -> nothing particularly nasty. big radiation spikes in all expts. 22 GeV 4950. Breakpart at 93 GeV. 01:40 640xA .234 /.164 5.27 mA 01-58-36 URMS ~ 93Gel 4QSO Tunehistory 01-50-25 fill 7066

### ...and the corresponding diagnostics





Master-Slave Configuration for power converter; each converter can deliver full current, slave only needed to give double voltage for fast current changes.



CAS 2011 H.Schmickler (CERN-BE-BI)